

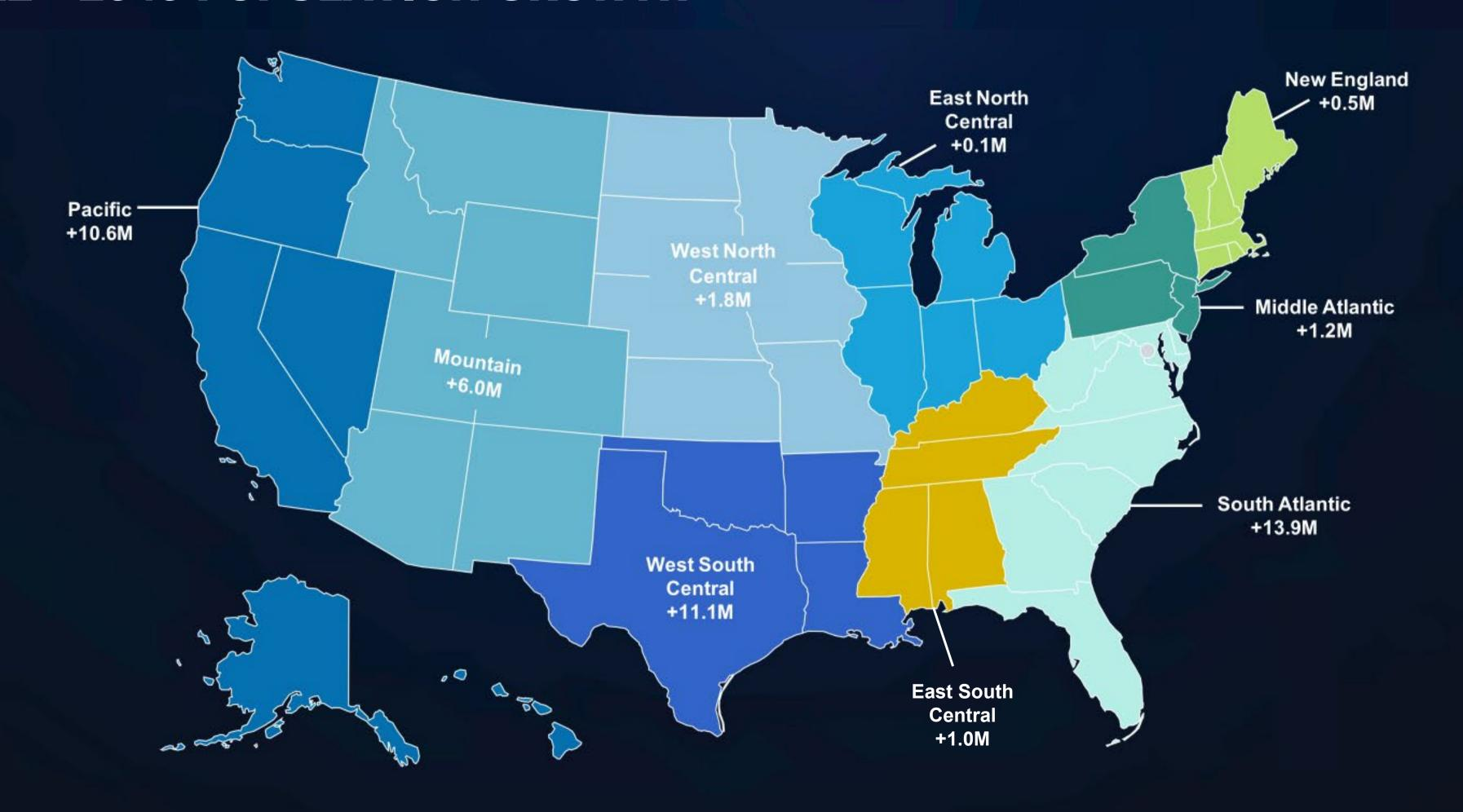


A trusted port partner for many of the world's most demanding brands.





# PEOPLE, INDUSTRY DRAWN TO THE SOUTH 2022 - 2040 POPULATION GROWTH







25 Ocean Carrier Services

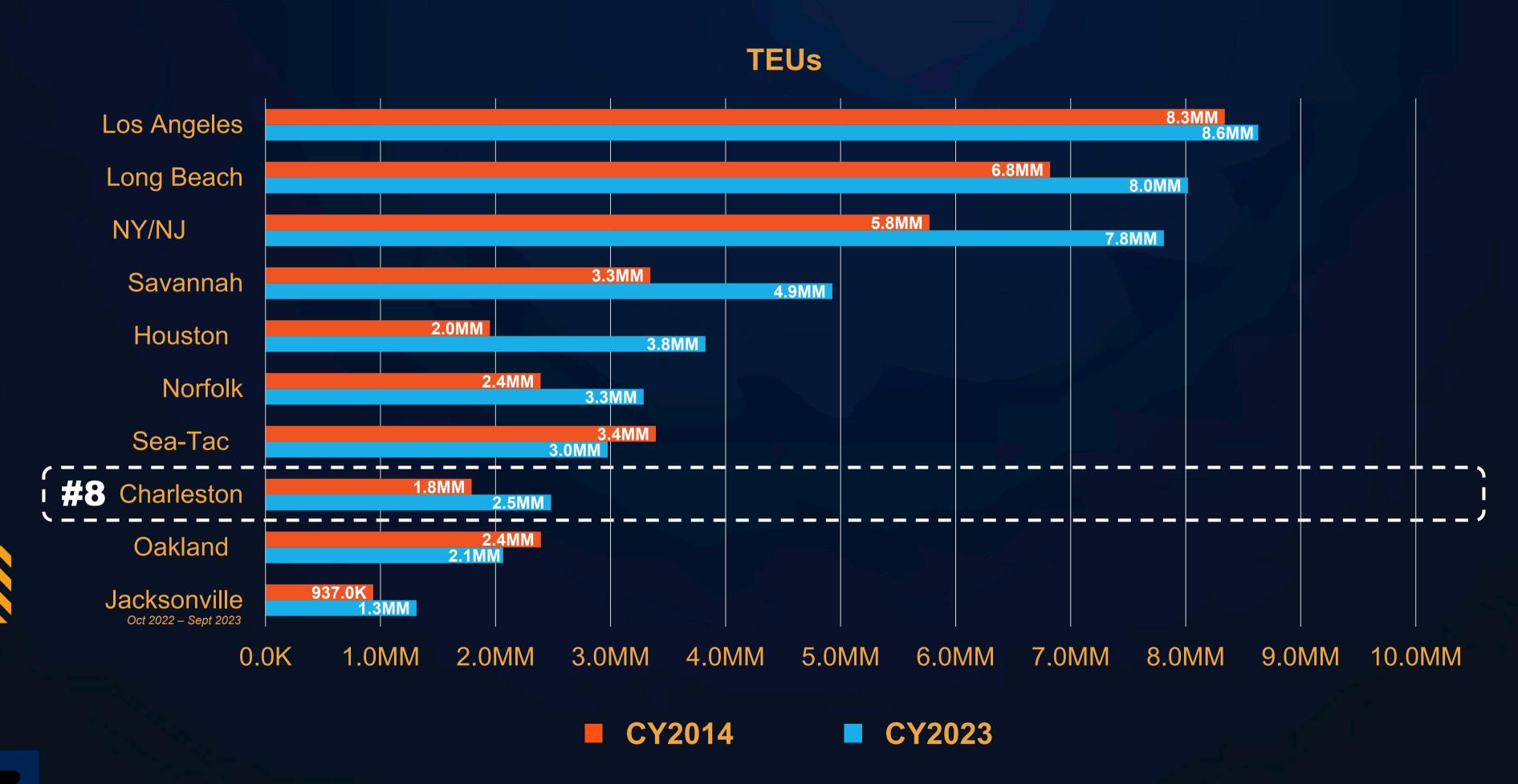
**52'** Deepest Harbor on East Coast

1st Class Intermodal Rail Via NS & CSX

State for Manufacturing in 2023\*

\*Source: Site Selection Group

#### 2023 TOP 10 US CONTAINER PORTS



## INVESTING \$3B+ TO NEARLY TRIPLE CAPACITY

		2024	2033	2040	2050
WANI	OO WELCH	2.4	2.4	2.4	2.4
HUGH K. LEA'	THERMAN	0.7	2.4	2.4	2.4
NORTH CHA	ARLESTON	0.5	0.5	<b>2.4</b>	<u>5.2</u>
	TOTAL	3.6 MILLION TEU	5.3 MILLION	7.2 MILLION	10 MILLION TEU

## EYE TO THE FUTURE

MAJOR CAPITAL INITIATIVES



Hugh K. Leatherman Terminal Phases 1, 2 & 3 2021, 2028, 2030+

**Greer Expansion Completion**December 2024

Wando Terminal Refurbishment February 2025

North Charleston Modernization / WestRock 2030+



Charleston Upper
Harbor Deepening / Equalization
Requested Study Initiation January 2024

Navy Base Intermodal Facility
July 2025

Barge Operation 2025

**526 / Long Point Rd Interchange** 2027

Construction of Higher & Wider Don
Holt Bridge
2030s



Walmart 3M SF DC April 2022

Target / Yusen Logistics
August 2022

Performance Team – Maersk Cold Storage November 2023

**Ridgeville Industrial Campus** 2025

#### OPERATIONAL EXCELLENCE

INSTANT ==== **ACCESS** 



TO IMPORTS UPON DISCHARGE

< 40 **MINUTES** 



PER DUAL MISSION TRUCK TURN

**MOVES / HOUR** 



PER SHIP-TO-SHORE CRANE

**CHASSIS** 



IN SMART POOLTM PROGRAM

#### SC INLAND PORT GREER

- 212 miles inland
- Served via daily, overnight rail
- Added free-time, 24/7 gates
- < 12-minute truck turns</p>
- Lowers or eliminates variable costs
- Significantly reduces trucking miles & risks
- Lowers carbon footprint by up to 75%





#### SC INLAND PORT DILLON

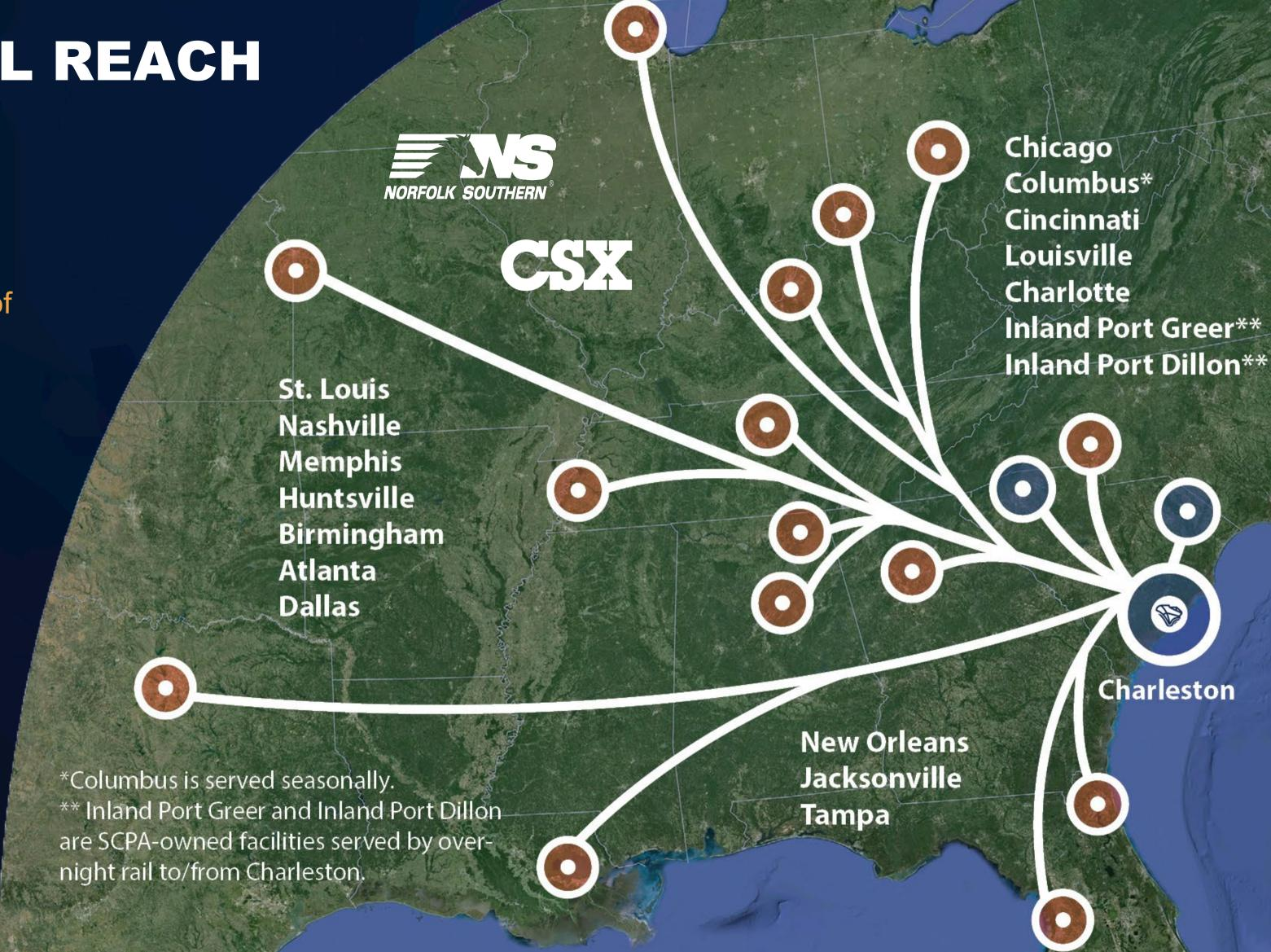
- 160 miles inland
- Served via daily, overnight rail
- Extended free-time
- < 9-minute truck turns</p>
- Lowers or eliminates variable costs
- Significantly reduces trucking miles & risks
- Lowers carbon footprint by up to 90%





INTERMODAL REACH DUAL-SERVED

- Reach extends to east of Mississippi
- 75% of all rail moves atClass 1 railhead within24hrs
- Exclusive access toSC Inland PortsDillon & Greer



#### GLOBAL REACH **OCEAN CARRIER SERVICES**

- Direct carrier services to / from 70+ global ports
- 10 direct weekly Asia services
- 5 to / from Europe
- First-ins from Asia & North Europe

Sample Port	Services	Fastest IB	Fastest OB
Shanghai	7	30 Days	27 Days
Ningbo	6	32 Days	29 Days
Antwerp	5	16 Days	14 Days
Cai Mep	5	38 Days	45 Days
Rotterdam	4	14 Days	16 Days

























# SC Port Tax Credit

- Up to \$100 per TEU for new business above base year
- Credit applied to employee withholding or state income tax





### THANK YOU